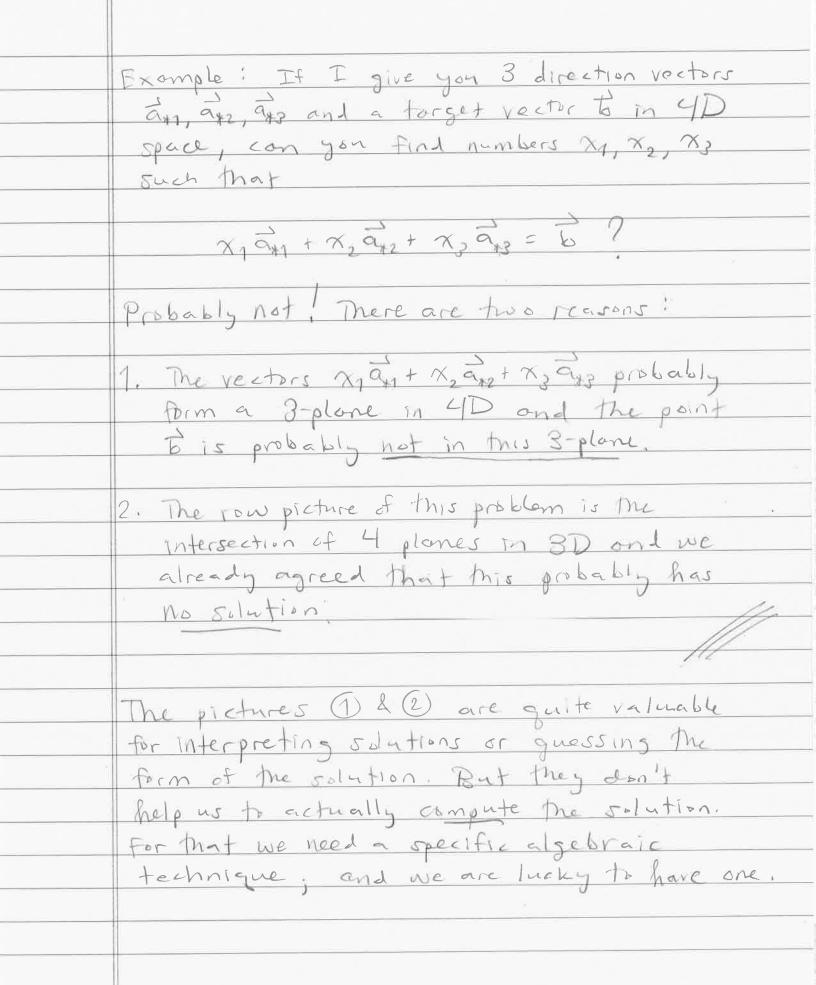
Course Notes for HW3

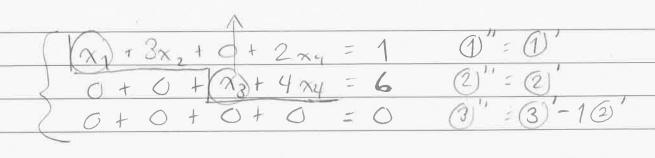
Last time I stated the "Central Problem of Linear Algebra": A To solve a system of m simultaneous Linear equations in h unknowns. We will write the general system as ay x, + a12 x2 + - + ay xn = 61 az1 x1+ az2 x2+ - + azn xn = 62 am1 x1 + am2 x2 + - + + amn xn = 6m where XI, Xn are variables and all, -, amn & by, bm are constants There are two different ways to Visualize a linear system. Gilbert Strong calls them the "row picture" and the "column picture

(1) The Row Picture. The m simultaneous linear equations in n variables represent the intersection of m hyperplanes in n-dimensional space Intuition: If the equations are "random" or "generic" then the solution will be an (n-m)-dimensional plane. If m>n then there is "probably" NO SOLUTION. Example: 3 planes in 3D probably meet at a point. 4 planes in 3D probably don't meet anywhere [the first 3 probably meet at a point and then the 4th probably doesn't contain this point

(2) The Column Picture. We can rewrite the original system of m linear equations as one vector equation: $\chi_{1} \vec{a}_{*1} + \chi_{2} \vec{a}_{*2} + \cdots + \chi_{n} \vec{a}_{*n} = \vec{b}$ Troblem! Combine n given vectors in m-dimensional space to reach a given target vector. In other words: Starting at o, how far do you have to travel In the directions of offer of an in order to reach the restaurant at B. Since this problem is mathematically equivalent to 1 we can transfer some of our intuition.



	Our technique is called "Gaussian Elimination"
	and we've already seen it in action.
	I'll be a bit more explicit today.
	Example of Gaussian Elimination:
	$(x_1) + 3x_2 + 0 + 2x_4 = 1$ $0 + 0 + x_3 + 4x_4 = 6$ $x_1 + 3x_2 + x_3 + 6x_4 = 7$ $3)$
	from @ & B). Luckily, equation (2) already has no x1.
	$(x) + 3x_{2} + 0 + 2x_{3} = 1 (1' = 1)$ $0 + 0 + x_{3} + 4x_{3} = 6 (2' = 2)$ $0 + 0 + x_{3} + 4x_{3} = 6 (3' = 3 - 10)$
	Now we look for a pivot in the x2 column but there isn't one! So we move
	on the x3 column. We will use the
	pivot x3 m (2) to eliminate the
	2 from 3'.
7	



Now we look for a pivot in the xy column but there isn't one! Oh well. Now our system is in "row echelon form" (REF).

[Note echelon = staircase]

The final step is to multiply equations by numbers so that the pivot terms have coefficient 1. Then we perform "backwards elimination" to eliminate the terms above our pivots. Since both of these steps are already done (luckily) we can say that our system is in "reduced you echelon form" (RREF).

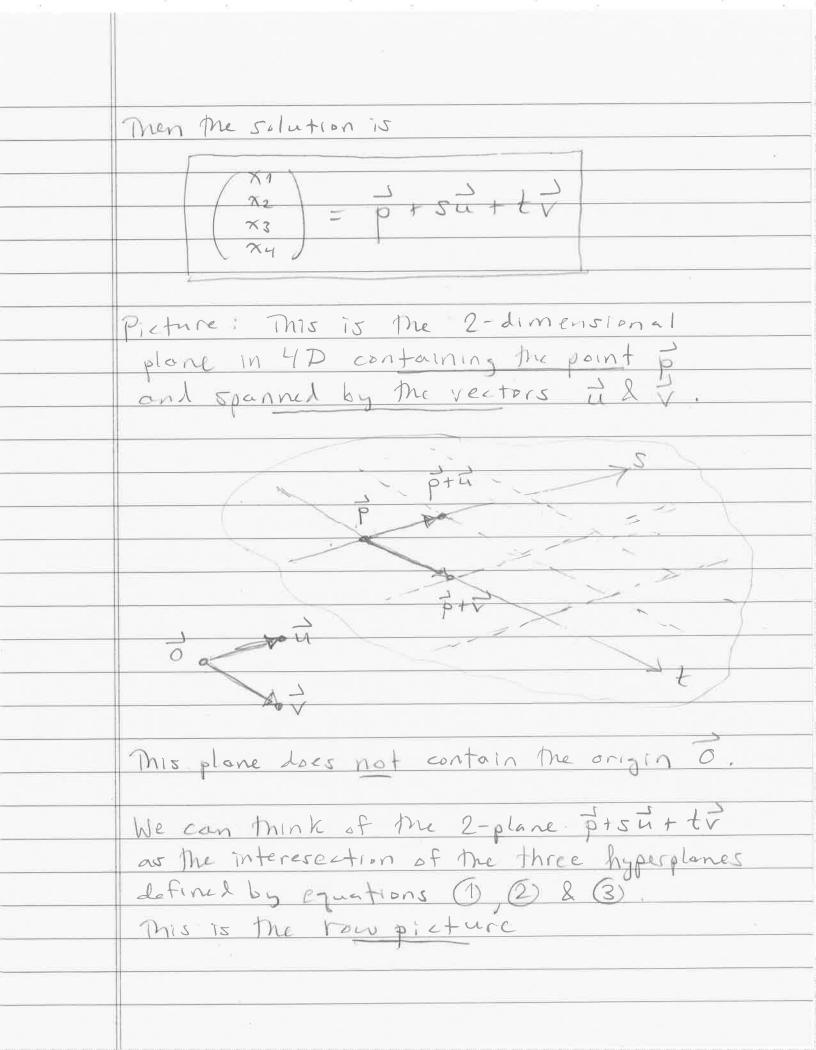
once the system is in RREF it becomes easy to read off the solution. In our case we have


free variables: x1, x3

The solution is $x_1 = 1 - 3x_2 - 2x_4$ $\chi_2 = \chi_2$ 73 = 6 - 4x4 xy = xy which can be written in vector form as $= \begin{pmatrix} 1 \\ 0 \\ + x_2 \end{pmatrix} + x_4 \begin{pmatrix} 0 \\ 4 \\ 0 \end{pmatrix}$ Note that the solution is "Z-dimensional" because it has two free variables.

Recall from Last time " We considered the linear system $\begin{cases} x_1 + 3x_2 + 0 + 2x_4 = 1 \\ 0 + 0 + x_3 + 4x_4 = 6 \\ x_1 + 3x_2 + x_3 + 6x_4 = 7 \end{cases}$ We performed Gaussian elimination to put the system in the form $(x_1) + 3x_2 + 0 + 2x_4 = 1$ $0 + 0 + (x_3) + 4x_4 = 6$ 0 + 0 + 0 + 0 = 0We called this the reduced now echelon form" (RREF) of the system.

The variables in the corners of the staircase (i.e. x, & x3) are called pivot variables and all other variables (i.e. x2 & x4) are called free variables. Finally we can write down the solution in terms of the free variables: $1 - 3x_2 - 2x_4$ = /1-3x2-2x4) 0+1x2+0x4 6+0x2-4x4 0+02+124 $= \begin{pmatrix} 1 \\ 0 \\ 4 \\ 0 \end{pmatrix} + \chi_{2} \begin{pmatrix} 1 \\ 1 \\ 4 \\ 0 \end{pmatrix} + \chi_{4} \begin{pmatrix} 0 \\ -4 \\ 1 \end{pmatrix}$ To clean this up let's define \$= (1,0,6,0), $\vec{u} = (-8, 1, 0, 0), \vec{v} = (-2, 0, -4, 1),$ x2 = S & x4 = t

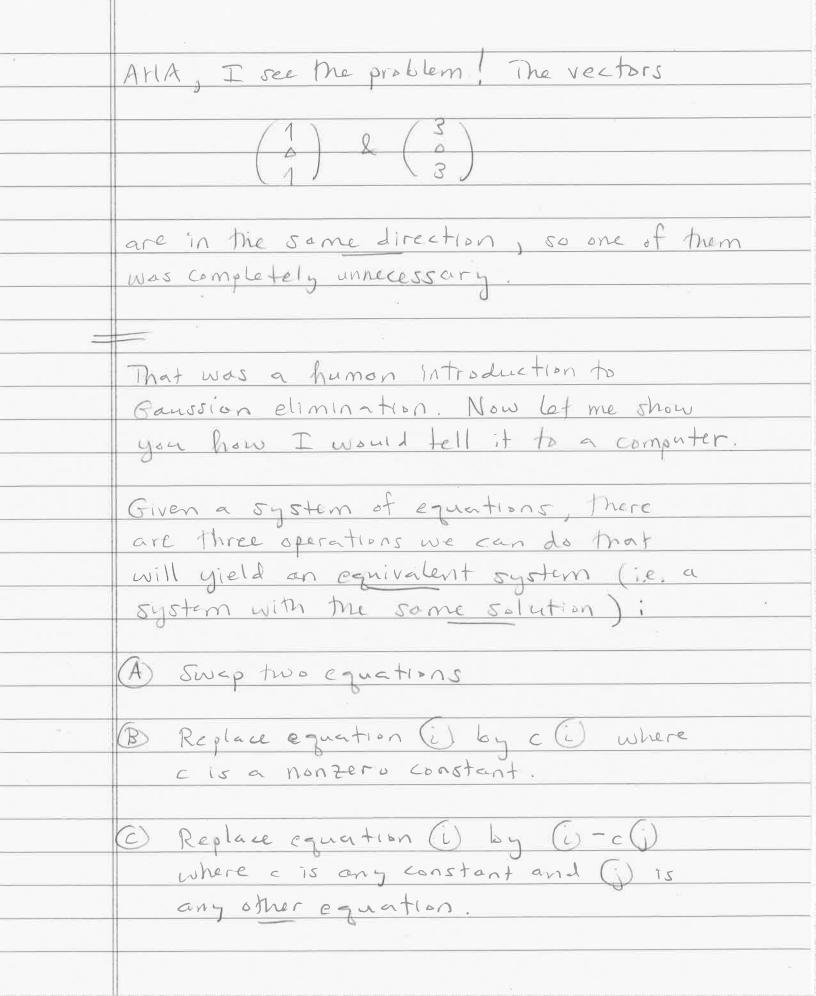




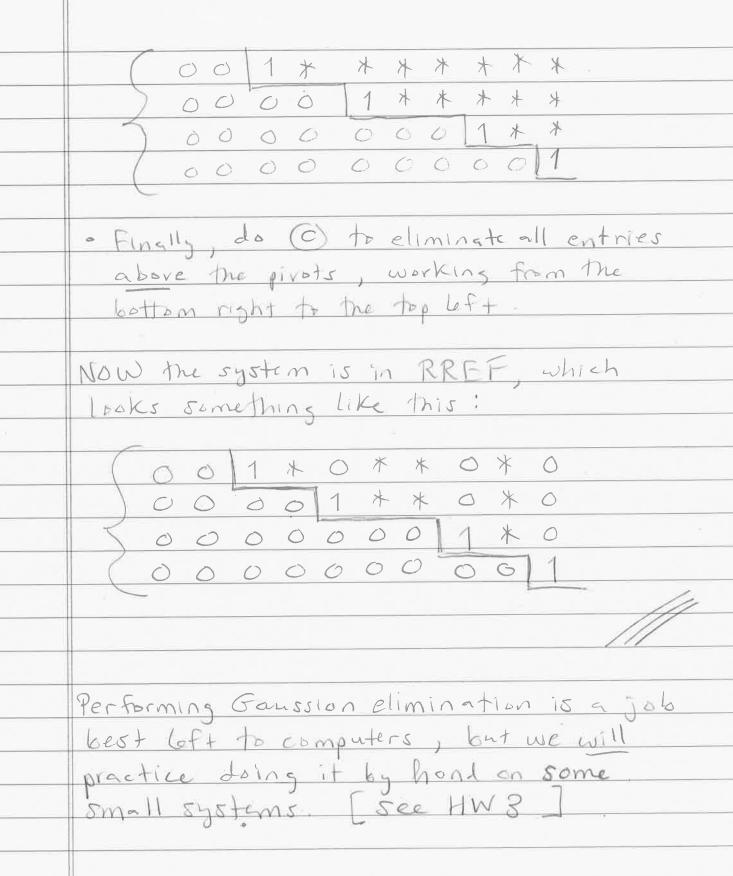
A: While performing elimination we found the relationship

This means that any solution to the first two equations is also a solution to the third. Genetrically, the intersection hyperplanes (1) & (2) is accidentally contained in the hyperplane (3),

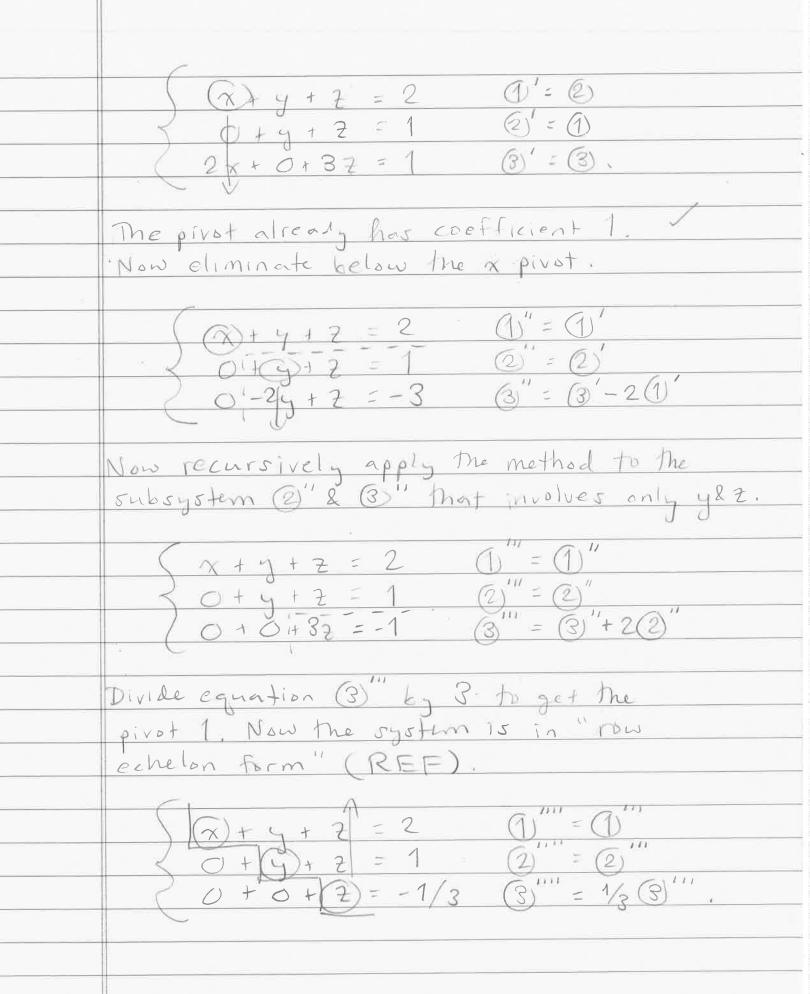
That means there must also be something wrong with the column picture. Let's see what it is. The system (8) becomes one vector equation:



We call (A), (B), (C) the elementary row operations (EROs). The goal of Gaussian elimination is to perform a Sequence of EROs to put a linear system in a nice, standard form (The RREF) [Most computers have a button to do this. Here's (one version of) the algorithm: · Do (A) to get a nonzero pivot in the top left corner. If this is impossible, move one column to the right. If that's Impossible, STDP · Do B to turn the pivot into a 1. · Do (c) to eliminate all entries below the pivot. · Repeat the process on the subsystem below and to the right of the pivot. Now the system Looks something like this:



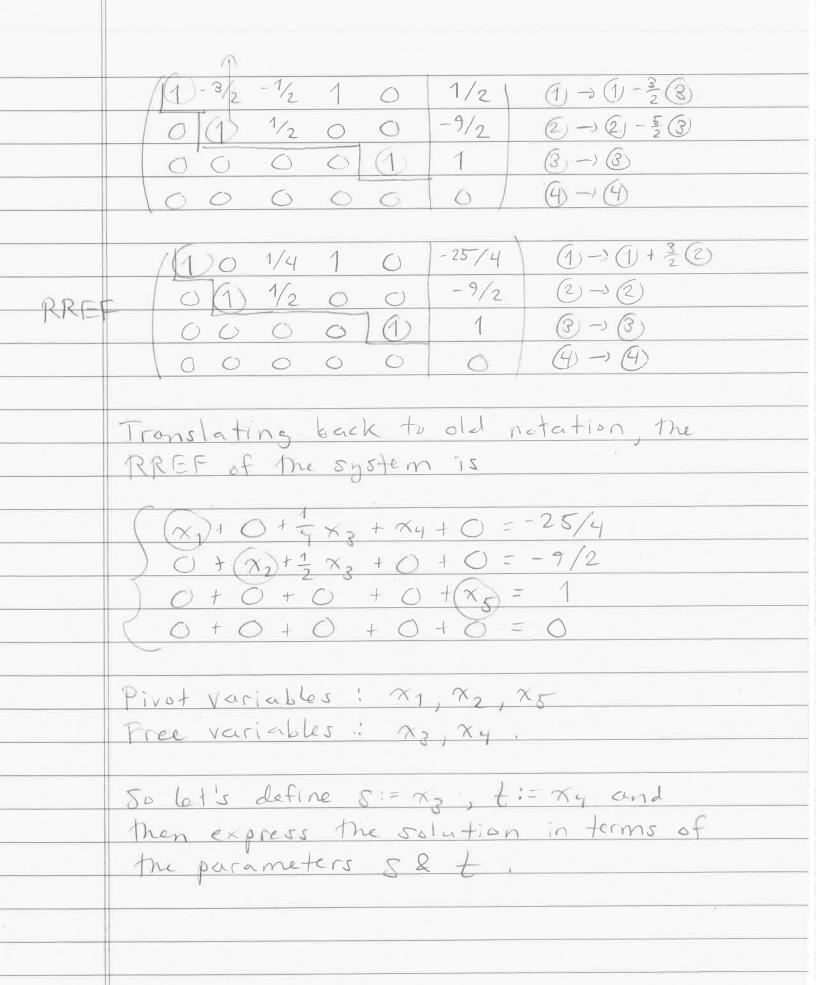
Last time I finally defined the method of "Gaussian elimination" in all its gory details. This method was invented by Carl Friedrich Gauss ground 1800 in order to compute The orbits of various celestial todies. However, a similar method already appeared in China in the "Nine Chapters on the Mathematical Art" (263 A.D.). The algorithm is best suited for computers but we can still compute some small systems by hand. Today we'll get some practice with this. Example 1: Salve the system. 0+9+2=1 2x + 9 + 7 = 2 2x + 0 + 32 = 1First swap (& @ to get a privat in the top left.



	To put the system in reduced row echelon
	form (RRBF) we first eliminate above
	the 7 pivot.
	(x + y + 0 = 7/3 0 = 0 - 3)
	$ \begin{array}{cccccccccccccccccccccccccccccccccccc$
	0+0+2=-1/3 (3) = (3)
	Finally, we eliminate above the y pirot.
	(x + 0 + 0 = 1 (1) = (1 - 2)
	20+0+7=-1/3 (3) = (2)
	This is the RREF, and now the solution
	15 Obvious:
-	$\left(\begin{array}{cccc} \times & 1 \\ \end{array}\right)$
	9 = 4/3
,	2/-1/3/.
	Row Picture: The three planes () ()
	meet at the single point (1,4/3,-1/3).
	5

Column Picture We con reach the point (1,2,1) by combining the three columns as follows. As we see, the notation gets quite cumbersome. So in the next example let's streamline the notation by throwing away all unnecessary symbols. Example 2: Solve the system 2x1-3x2-x3+2x4+3x==4) 4x1-4x2-x3+4x4+11x5=4) 2 x1 -5x2 -2x3 + 2x4 - x5 = 9 0 +2x2 + x3 + 0 + 4x5 = 5 Instead we'll write it like this:

This is called the 'augmented matrix" notation. Now we perform Goussian elimination as usuall. [Actually, I'll avoid scaling the pivots to I until the end because I don't like fractions,] 2-3-123 41 0 2 1 0 5 - 4 00000 1 1 (3) -> (3) +(2) -1 / 4 - 4 - 2 00000-1 4 0 -0 2 -3 -1 2 3 0 (2) 1 0 5 (2) -> (2) (3) -> (3) 0000(1) (1) -> (4) + (3) 00000 1 -) 1/2 1 -2 2 -> 1/2 (2) 000011.1 (3) -> (3) (4) -> (4) 0000000

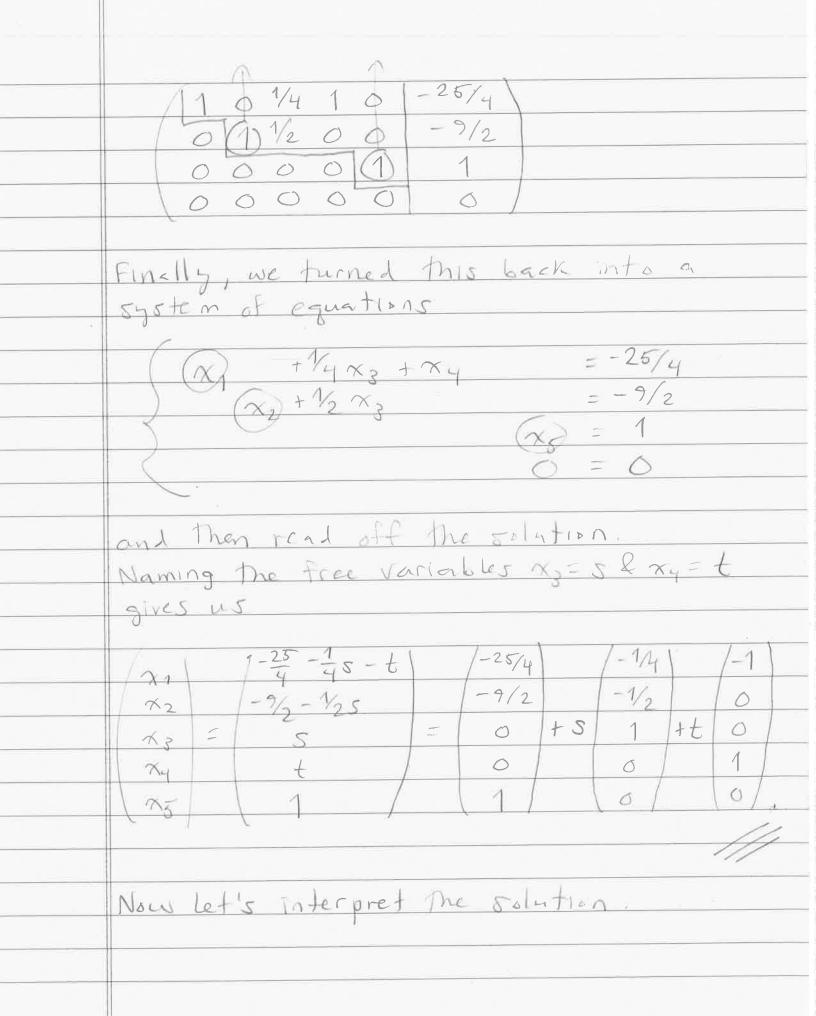


The solution is

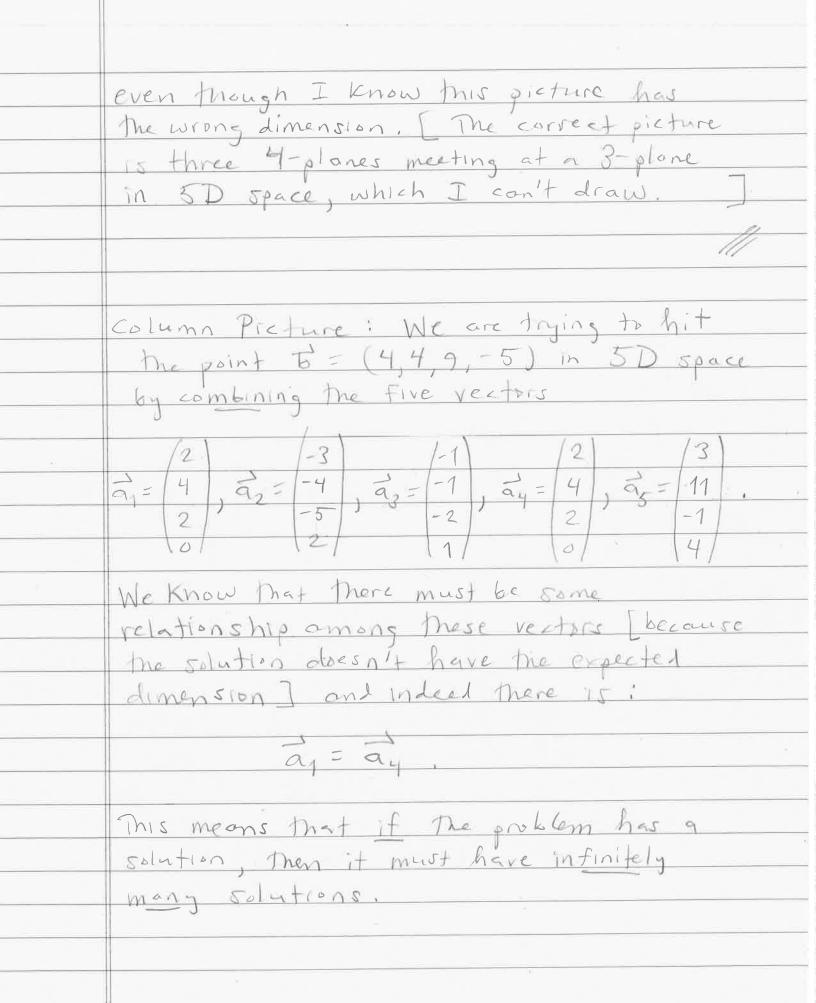
t			
	/ ~ 1		1-25/4-1/4×3-X4
	λ_2		-9/2-1/2x2
	23	=	X3
	74		X4
	\x5		1
ĺ			

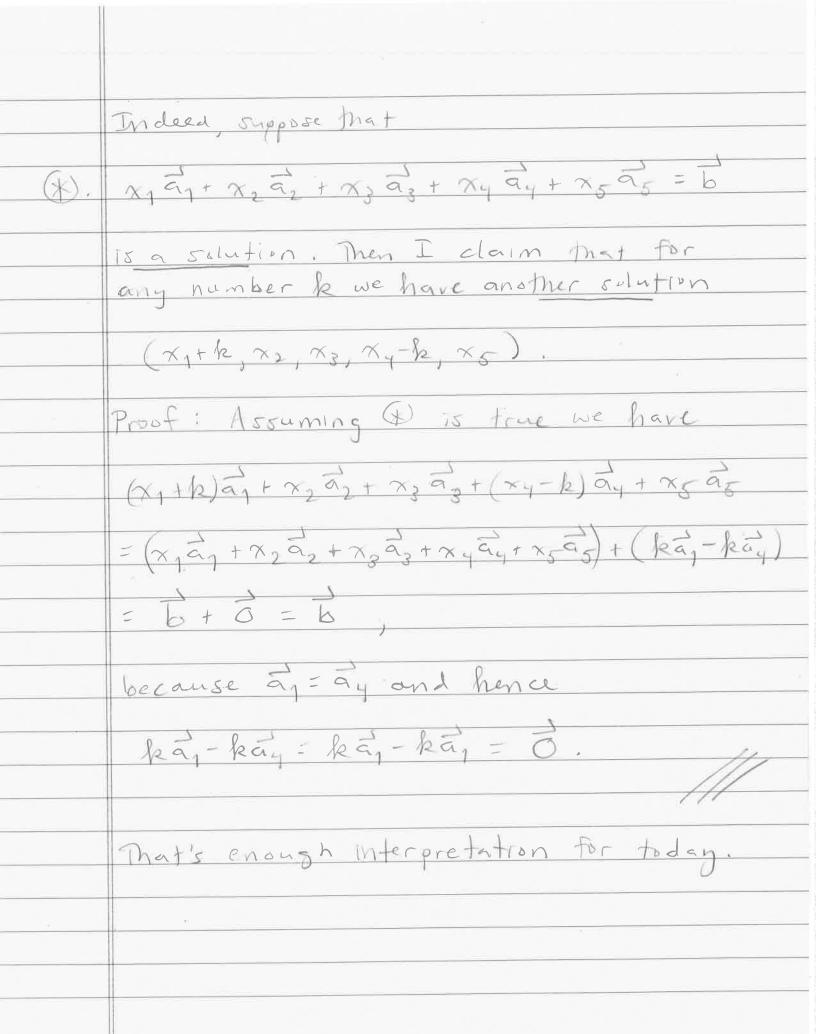
This is a parametrized 2D plane
Living in 5D space. We
expected a line (5-4=1) but
we got a plane, so there must be
some relationship among the equations.

Last time we looked at the following system of 4 linear equations in 5 unknowns: (1) 2x1-3x2-x3+2x4+3x5=4 4x1-4x2-x2+4x4+11x==4 2x1-5x2-2x3+2x4-x5=9 $0 + 2x_{7} + x_{3} + 0 + 4x_{5} = 5$ We dropped all unnessary symbols to write this as an "augmented matrix": 2-3-12347
4-4-14114
2-5-22-19 Then we performed Goussian elmination to put the matrix in RREF:



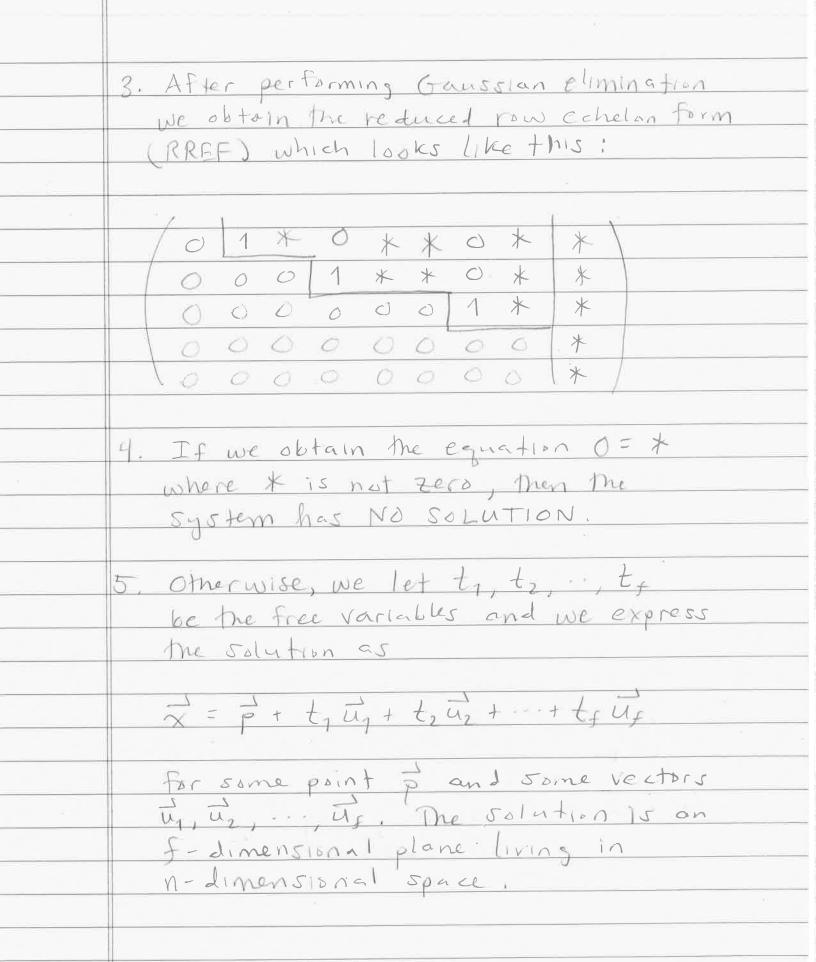
Row Picture: The intersection of the 4 hyperplanes (D. @ (D) is a 2-dimensional plane living in 5D space. This is not what we expected, [With m=4 egrations in n=5 unknowns WE expect a (n-m) = (5-4) = 1 dimensional solution. I so there must have been some relationship among The equations. Sure enough, we have (1) = (3) + (4)which means that any one of these three equations can be thrown away without changing the solution, Geometrically, the intersection of any two of these hyperplanes is contained in the third. My mental picture looks Like this





=	
	et's summarize what we know about
	linear systems and Gaussian elimination.
1	. A linear system looks like Mis:
-	
	a 11 x 1 + a 12 x 2 + + a 1 n x n = 61
+	az1 x1 + az2 x2 + - + azn xn = 62
	* * * * * * * * * * * * * * * * * * *
	$a_{m1} \times_1 + a_{m2} \times_2 + \cdots + a_{mn} \times_n = b_m$
-/	$\sim m_1 \sim m_2 \sim m_1 \sim m_$
2	We can express it as an augmented
	matrix by dropping all the unnecessary
	Symbols:
	.O
	(an an bi
	a21 a22 - a2n b2
	am1 am2 amn 6m/

R



For the example in part 3, we have
pirot variables
χ_2, χ_4, χ_7
and free variables
$\chi_1,\chi_2,\chi_5,\chi_6,\chi_8$
The solution is a 5-dimensional plane living in 8-dimensional space.
//
Now you have seen everything there is to see about Gaussian elimination.
We'll let it sink in for a little while
and then we'll move on to something
else.